



# HOLIDAYS HOMEWORK

CLASS VI





#### Dear Students,

Summer Vacation is a welcome break...... Break from fixed schedule, rules and regulations of school. Freedom brings more responsibility, keeping this in mind, we have planned most of the activities to keep you engaged positively and your energies well directed. Though teachers will not be physically present to keep a supervisory eye on you and your work, guardian angles at home i.e. your dear mama and papa are there to take care of your emotional, social, physical & academic needs. .We hope your homework will be well managed and presented

We wish you a wonderful time ahead!

Good habits and Good manners are lifelong assets and manners must be practiced until they become a habit. Four magic words that are basics of good manners are- Please, Thank you, Excuse me and sorry. Make these four words a habit and see the difference.

#### **Manners**

#### At home:

- Help to keep the house clean especially the areas around you. Clear the toys, books or craft that remain after you have finished.
- Honesty is the best policy. Tell the truth at all times.
- Be polite.
- Share the T.V time. Do not sit too close while watching T.V.
- Be fair with your friends, brothers and sisters.
- Be responsible.

## At the dining table:

- Take small helping and refill, clean your plate.
- Take small bites, eat neatly, slowly with your mouth closed.
- Help to clean the table after having meal.

#### In the Park:

• Don't destroy the plants or pluck the flowers as it spoils the beauty.

• Wait for your turn on swing and slides.



### On the telephone:

- If there are no elders around, don't let the phone ring long, answer it.
- Talk softly when someone is speaking on the phone and don't interrupt.

## Hygiene

- Brush your teeth twice a day.
- Trim your nails often.
- Do not waste water and electricity.
- Keep your surrounding and environment clean. It is bad habit to throw things out of the window, car or a balcony.
- Make friends having good habits who respect their elders and use good language.



- Make one beautifully decorated folder each, separately, for each subject
- Holiday Homework must be done in a very neat and presentable manner subject wise, in separate folders or files.
- Try to do your vacation work by yourself
- Do all work under the guidance of your parents.
- Holiday Homework of all the subjects must be submitted to the respective teachers.
- You'll be assessed on basis of handwriting, originality, creativity and neatness.
- Enrich your vocabulary by learning the vocabulary words from Hindi & English by reading books and newspapers

#### **Instruction for Parents**

- Take your child for a morning walk, talk about things you can see around.
- Play indoor games with your child.
- Let your child help around house doing small jobs like dusting, cleaning the tables, filling water bottles, watering plants etc.
- spend quality time with your child,
- Communication will play pivotal role in grooming the overall personality of the children. Converse your child preferably in English.
- Parents can be facilitator at home but the work should be done independently by the child in his/her own handwriting.



Subject Teacher: Ms. Manjula

Email Id -meethiuppal@gmail.com



"It is lockdown for people, but freedom for birds and animals,"

In the thick of all the gloom and doom, there is a silver lining. Mother earth seems to have rejuvenated itself – smog has given way to blue skies, marine life is seeing increased activity, pollution levels have dropped.

Imagine yourself as a bird and make a thank you card on an A-3 size sheet for blessing you with a pollution free environment.

Make an attractive picture collage of famous personalities who rose to achieve their dreams with hard work and determination. (To be done in the Scrape file)

- · SOME AMAZING WOMEN ENTREPRENEURS. (Roll no 1-10)
- · INDIAN AUTHORS (Roll no 11-20)
- · INVENTORS (Roll no 21-30)
- · MARTYRS WHO SACRIFICED THEIR LIVES FOR THE COUNTRY (Roll no 31-onwards)

Make a list of 50 Verb Forms and learn them. (To be done in the Scrape file)

for eg :-----

Verb Past form Past Participle

Go went gone

#### BRUSH UP YOUR GRAMMAR

Do page no. 5 – 15, 51,52, 95-97, 111,131,145-152 from BRAVIA COMPACTA.

Take an English Grammar Quiz at the below mentioned link. After completing the quiz, take a screen shot of your final result page. Submit it after vacation. https://www.oxfordonlineenglish.Com/english-level-test/grammars



**Subject Teacher: Ms. Sushila** 

E mail id \_\_shallu88navu@gmail.com







# 1. https://youtu.be/8kiY0YLJS0k

(फलों का दरबार कहानी का वीडियो देखिए) फलों के चित्र का एक कोलाज बनाइए









Subject Teacher: Ms. Pinky Sharma

E mail id – pinkysharma6006@gmail.com



# ग्रीष्मावकाशकालीन गृहकार्य

कक्षा: 6

विषय : संस्कृत

# अतिरिक्त उत्तरपुस्तिका में निम्न कार्य करिए -

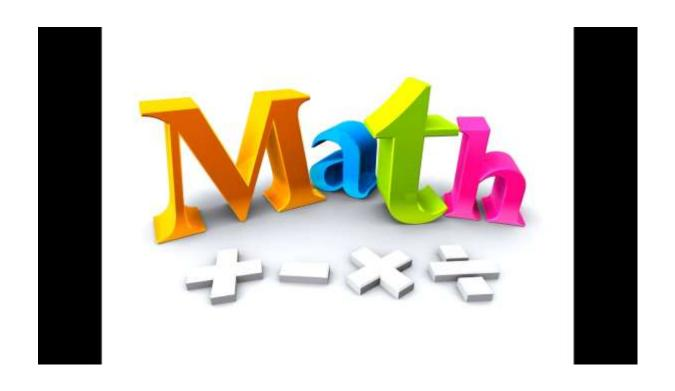
- (1) पठ् धातु लट् और लृट् लकार में लिखिए और कण्ठस्थ करिए।
- (2) राम और बालक शब्दरूप लिखिए और कण्ठस्थ करिए।
- (3) कोई पाँच अकारान्त पुल्लिंग संस्कृत शब्द चित्र सहित लिखिए ।
- (4) दो संस्कृत श्लोक लिखिए ।



Subject Teacher: Ms.Ravinder Kaur

E mail id – ravinderkaur1555@gmail.com

# PUNJABI HOLIDAYS HOMEWORK




Subject Teacher: Ms. Sonia Verma

E mail id \_\_vermaaadya2014@gmail.com



#### **Mathematics**

- Q1 The distance between Ritika's home and her school is 5km 65m Everyday she walks both ways Find the total distance covered by her in 6 days? if her walking speed is 5km/hour, then find the time taken by her in one day? What are the advantages of walking?
- Q2. Write all four digit numbers that can be formed with the digits 4 & 5, by using both digits equal number of time. Also find their sum.
- Q3. What is the difference between the smallest 6-digit number with different digits & the greatest 5-digit number with different digits?
- Q4. Write in Roman Numerals:-
- (a) 786 (b) 2020 (c) 1234
- Q5. Show the following digits on number line:
- (i) 5 (ii) 9 (iii) 0 (iv) +7 (v) +10
- Q6. Solve by Expanding the brackets:-
- (i) 12 x 106 (ii) 105 x 101



**Subject Teacher: Ms. Shweta** 

E mail id – shweta.brar86@gmail.com



**Activity -1**: Make some bird feed with some nuts and grains and leave it in your garden to feed the birds. Keep a bowl of fresh water every day near the bird feed

#### **Activity–2**: Nutrients

To find out the nutrients present in different packed food

#### Procedure

- Collect 5 packed items that are available in market.
- Make a list of nutrients found in them.
- Find out the amount of each of the nutrients present in them.
- Note down your observations.
- From your observations, which food items are good or not good for your health.

#### **Activity–3**: Role of different nutrients

To identify the nutrients present in different foods and as per the function they perform.

#### Procedure

- Write names of nutrients present in different fruits and vegetables (sources of food).
- Paste the pictures of different sources of nutrients in your notebook.
- Also mention the importance of each nutrient.

#### **Activity–4**: Staying Healthy the Cheaper way

Search internet/any other sources and find out easily available local, cheaper alternative food items that can be included in diet to make it whole some and easily affordable.

E.g.:1. Expensive dry fruits/nuts can be replaced by groundnuts, chestnut etc.

2. Easily available chutney can replace expensive apple.



**Subject Teacher: Ms.Pinky Sharma** 

Mr. Atam

E mail id -pinkysharma6006@gmail.com atamunlimited@gmail.com



**SOCIAL STUDIES** 

#### **HISTORY**

1)Imagine yourself to be a king/queen from history. Make your very own inscription and manuscript. Material Required: A small piece of cloth, paint brush and colours, clay, a sharp instrument (compass or a sharpened pencil) and make an inscription from the clay. You can write/engrave a message for the people living in your kingdom along with your Royal seal.

2) Revise the work done in notebook and in book.

#### CIVICS / GEOGRAPHY

All the planets are named after Ancient Greek and Roman Gods, find out:

- a) Which god each of the planet is named after, paste the picture of planet and associated God.
- b) Write any two interesting facts about each planet.



Subject Teacher: Ms. Priya

E mail id – pia.arora13@gmail.com

A. Ti	ck (/) the correct option.						
1.	1. Which of the following is a microcomputer?						
	a. Desktop	b. PDP11					
	c. PDA	d. DEC 10					
2_	2. Which type of computer operates by measuring instead of counting?						
	a. Digital	b. Hybrid					
	c. Analog	d. None of these					
3	Which of the following is an example of embedded computer?						
	a. Microwave	b. ATM					
	c: Digital Camera	d. All of these					
4	4. Which type of computer is Pratyush?						
	a. Minicomputer	b. Supercomputer					
	c. Hybrid Computer	d. Microcomputer	ō				
5	5. Which of the following is not a digital computer?						
	a. Digital watch	<ul> <li>Digital thermometer</li> </ul>					
	c. Electricity meter	d. Microwaye					
3. W	rite 'T' for true and 'F' for false.						
3,	Minicomputers are smaller than microcomputers.						
2_	Hybrid computer provides the functionality of an analog computer.						
3	PDP11 is a supercomputer.						
4_	A handheld computer can easily be stored in our pocket.						
100	37 /5						

Solve the following Worksheet 1

## BASIC CONCEPTS OF PROGRAMMING

Chapter-2

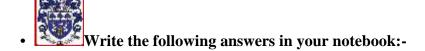
### A. Tick (/) the correct option.

E	A computer programme	r draws a			before writing a computer
	program.				
	a. Chart		b.	Scenery	

- a. Chart b. Scenery
  c. Flowchart d. Syntax
- A flowchart is a graphical representation of a/an
  - a. program b. algorithm c. symbol d. none of these
- 3. The language understood by the computer is
  - a. Assembly language b. Machine language c. High-level language d. 4GL
- B. Write 'T' for true and 'F' for false.
  - 1. Algorithm uses various symbols to show the process flow of the program.
  - 2. In flowcharts, decision box is used to show the branches in the process flow.
  - 3. Algorithm and flowchart are the same thing.

# C. Complete the flowchart to calculate the simple interest.





(a) Define the following:-

♣ Analog computer

- Digital computer
- Hybrid computer
- Micro computer
- Mini computer
- Mainframe computer
- Super computer

# • Give examples of each:-

- Analog computer
- Digital computer
- Hybrid computer



Subject Teacher: Ms. Ruby Rana

E mail id –rubyrana13031988@gmail.com

# **Art and Craft Holidays Homework**

1) Make a flowers with coloured papers.

OR

2) making collage on "Save Human life".



Subject Teacher: Ms. Neena Gupta

Email Id –neenagupta.jalandhar@gmail.com

# G.K. Holidays Homework

- Collect pictures of Native Animals
- Paste on chart paper and write their name and region.



# Subject Teacher: Ms.Ravinder Kaur

E mail id – ravinderkaur 1555@gmail.com

#### ART INTEGRATED PROJECT

Paste Pictures of any five great Indian women and write their biographies briefly. Didcuss Indian women who were first in their fields. Also plot a graph of any five states of our country showing the literacy rate of women.

